## COVID-19 Impact and Recovery Report: International Summary

**LEGEND:** 

Updated: December 1, 2020

**351.7 1**0%

2019 **\$11,162.2M** 

<sup>2</sup> European CDC, week ending November 29, 2020 <sup>3</sup> Destination Canada Estimates as of November 29, 2020

**-\$9,532.0M** (-85%)

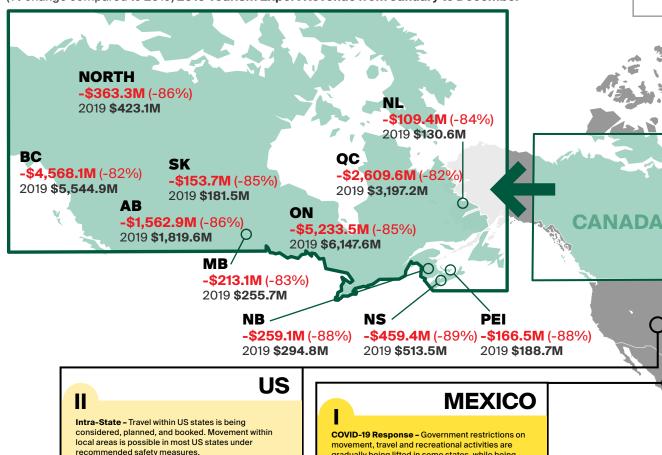


Canada's international markets. For further details, please refer to the Impact Recovery signal assessment<sup>1</sup> Overseas markets: **US market:** and Recovery Report documents available for each individual market. COVID-19 Regularized COVID-19 Domestic Tentative International Regularized III Intra-State III Inter-State IV Tentative International www.destinationcanada.com/en/coronavirus-updates/covid-19-research **Estimated Change in Tourism Export Revenue from** 

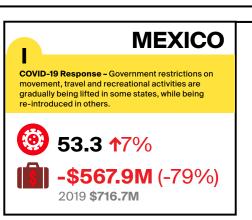
January to December Compared to 2019 by Province (\$M)<sup>3</sup>

This document provides a summary of the situation across Destination

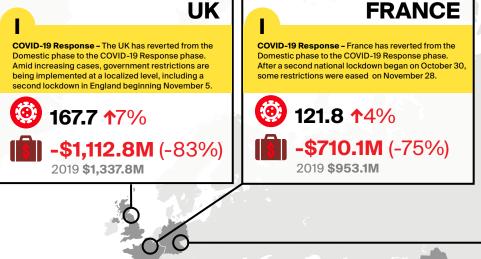
(% change compared to 2019) 2019 Tourism Export Revenue from January to December




For additional information on methodology and a a description of the recovery signals, please see Methodological Notes



Rate of new weekly COVID-19 cases per 100,000 population<sup>2</sup>  $\uparrow$  = % increase in number of cases compared to previous week<sup>2</sup> Estimated change in Tourism Export Revenue from January to December compared to 2019 (\$M) (% change compared to 2019)3 2019 Tourism Export Revenue from January to December







0.0 0%

**-\$1,554.5M** (-87%) 2019 **\$1.792.2M** 

- S. KOREA INDIA COVID-19 Response - Government restrictions are being implemented at a localized level
- **21.7 1**3%
- **-\$316.2M** (-83%) 2019 **\$379.9M**

Domestic - Government restrictions are being implemented at a localized level. Domestic travel within South Korea is being considered, planned,

**6.0 1**0%

**-\$296.6M** (-79%) 2019 **\$377.3M** 

**JAPAN** Domestic - Starting on July 22, the government is providing discount coupons for travellers taking day trips and staving overnight in paid accommodation. **11.4 11**1% **-\$407.9M** (-86%)

2019 **\$473.3M** 

**AUSTRALIA** Domestic - After reverting to the COVID-19 Response phase amid a second wave of increased cases and localized restrictions. Australia has returned to the Domestic phase, Restrictions that were reintroduced in certain areas are now being lifted 0.3 0%

2019 **\$770.3M** 

**-\$632.8M** (-82%)

Canadä