State of the Industry

October 2020







Summary of Findings

- Destination Canada's July forecast shows that if borders remain closed until the end of 2020, there will be a 61% drop in revenues in 2020. We also shouldn't expect to see recovery to 2019 levels until 2024. That would be a catastrophic loss for our economy.
- Based on employment from June 2020, Canada has already lost 47% of jobs from the Visitor Economy. This is a loss of 354,000 jobs across Canada. Without significant intervention, more jobs will be lost.
- Tourism revenues are uniquely impacted by the COVID-19 pandemic. The summer season (Jul Sep) represents the core revenue generator for the industry, and has been devastated due to travel restrictions, quarantines, and social distancing.
- Most Canadians feel safe to travel within their own province, but Alberta is the only province where
 the majority feel safe to other parts of Canada. Canada's internal travel restrictions are likely
 contributing factors to perceptions of safety.



Our July forecast predicts a catastrophic loss of 61% drop in revenues in 2020* and recovery to 2019 levels pushed out to 2024*

	Forecasted Revenue 2020 (\$B)	% change to 2019
Outbound	1.6	
Intra-Provincial	16.3	-51%
Inter-Provincial	3.8	-70%
Other	16.1	-57%
International Tourism Exports	3.3	-85%
Total	41.3	-61%



^{*}Based on the Borders being closed until end of 2020

Visitor Economy Suffers Most Business Closures

The two most affected business sectors are within the visitor economy Note: Data is seasonally adjusted and takes into account normal & seasonal closings

Accommodation & Food Services

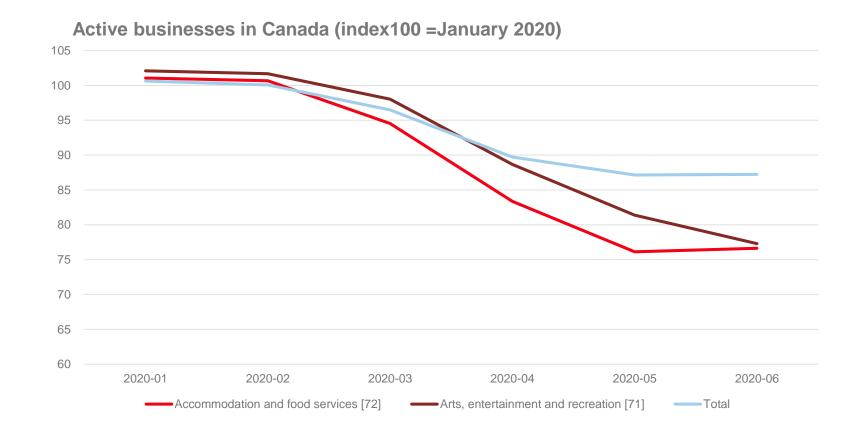
Loss of 24.3%

Change in active businesses Jan 2020 to June 2020

Arts, Entertainment & Recreation

Loss of 24.2%

Change in active businesses since Jan 2020 to June 2020





Tourism Industry Losses

Domestic airlines lost 95% of revenues in Q2 of 2020

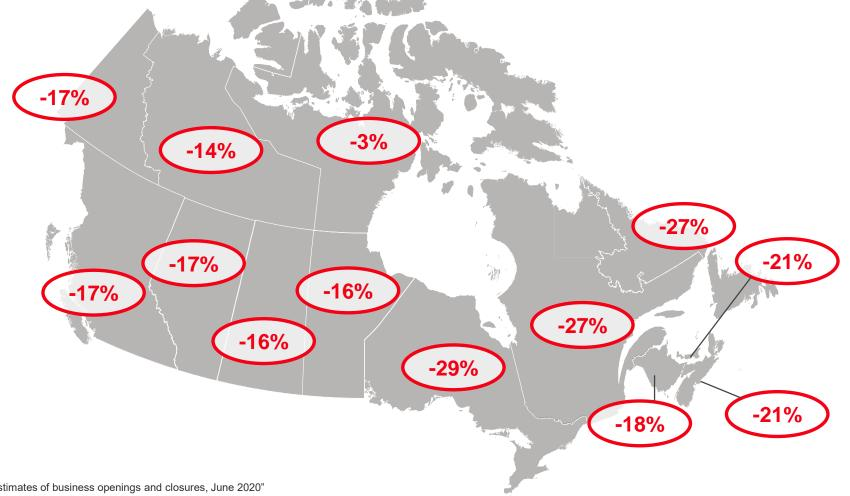
Accommodation sector lost 74.4% of revenues in Q2 of 2020

Festivals and Events cannot operate without visitor revenue



No Part of Canada is immune

Percent change in number active business, Accommodation & Food Services; Art, Entertainment & Recreation (Change Jan 2020 to June 2020)

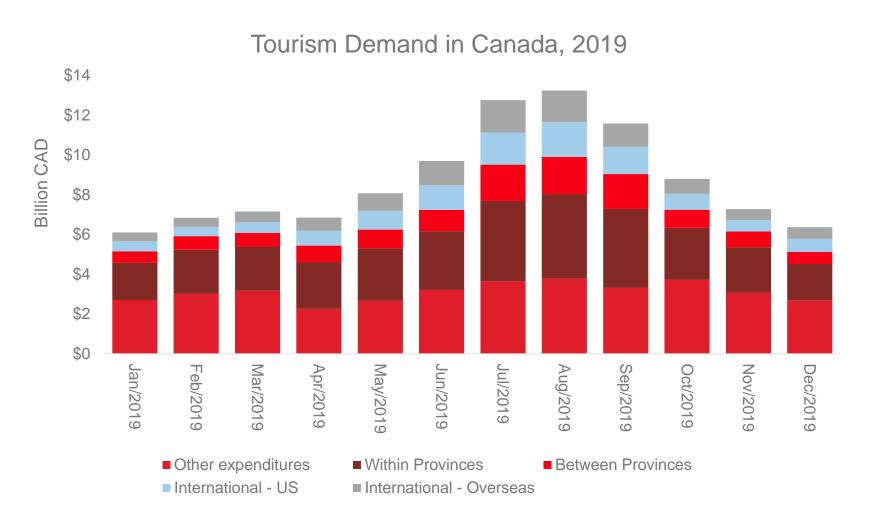




With the leanest months to come

The months Nov-Mar are the lowest in terms of overall spend

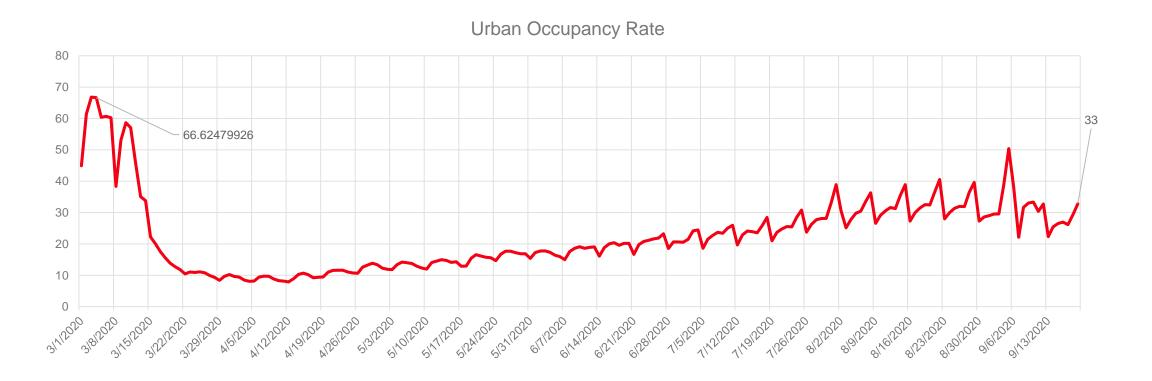
They are likely to be even lower as ~43% of the expenditures are traditionally Canadians spending with local companies (e.g. airlines and tour companies) to travel abroad to sun destinations in the winter





Cities, the economic driver of Canada, are particularly hard hit

Even at the height of summer, hotels across our urban centers are well below normal rates





Business Events: 87% of direct spending loss for 2020

1.5 million

Delegates no longer visiting our cities

3,668

Events Cancelled

\$1.3B

Loss in direct spending

Bleak prospects for return to business events and meetings in 2021



Resorts are also heavily impacted: High levels of day trippers and reduced capacity for overnight stays are key factors

For example, two of Canada's well-known resort area experiences significant revenue losses in August:

- Banff Lake Louise area
 - Overnight visitation down ~35%
 - Average daily rate went from ~\$667 to \$269
 - Banff/Lake Louise Tourism estimates that revenues are down by ~70%
- Niagara Falls area
 - Overnight visitation down ~45%
 - Average daily rate went from \$206 to \$106
 - DC's estimates that revenues are down by ~70%



The visitation in our parks and attractions are traditionally much lower revenue guests

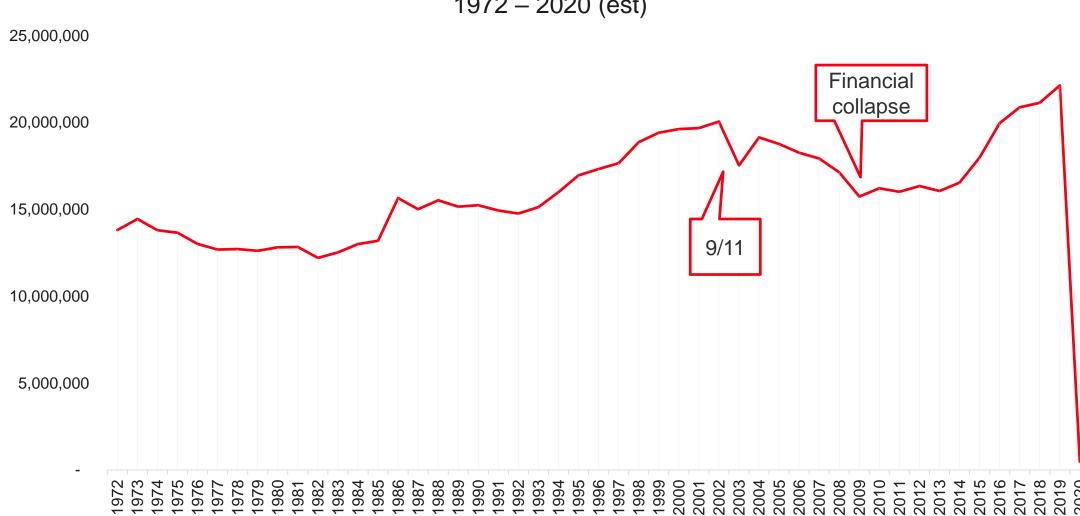
Spend in destination per visit Local Day-trippers \$80 Canadians on a domestic holiday \$360 Americans on holiday \$772

International visitors on holiday \$1642++



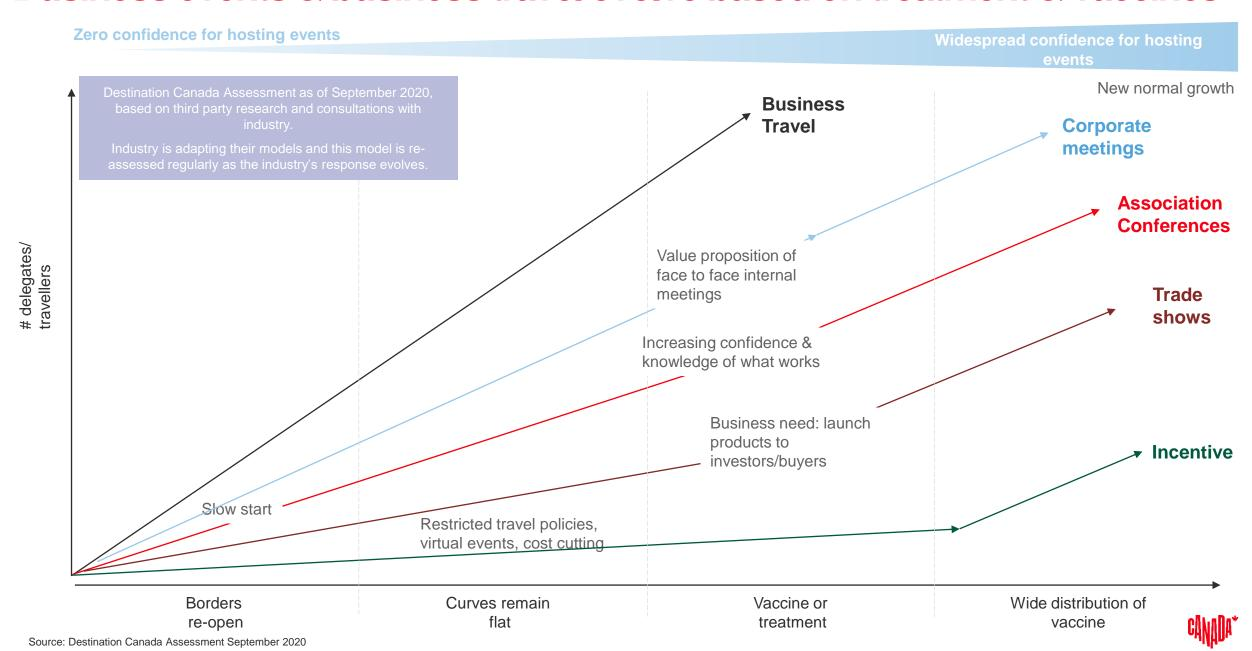
The Visitor Economy is facing an unprecedented collapse

International Overnight Arrivals 1972 – 2020 (est)

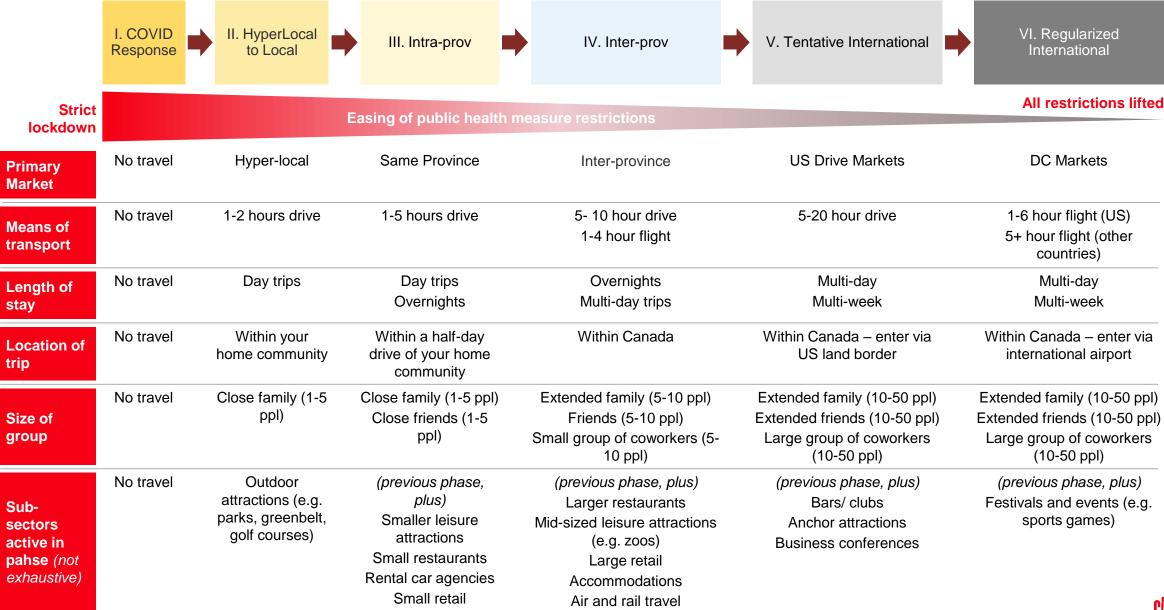




Business events & business travel evolve based on treatment & vaccines



For leisure Destination Canada developed a recovery framework





Domestic Recovery Progress

Much slower than anticipated, with some provinces / territories still not crossing boundaries

Province	2-Jun	9-Jun	16-Jun	23-Jun	30-Jun	7-Jul	14-Jul	21-Jul	28-Jul	4-Aug	11-Aug	18-Aug	1-Sep	29-Sep
British Columbia	II .	II	Ш	IV	IV									
	Hyper Local	Hyper Local	Intra- Provincial	Inter- Provincial	Inter-Provincial									
Alberta	II .	II	Ш	IV	IV									
	Hyper Local	Hyper Local	Intra- Provincial	Inter- Provincial	Inter-Provincial									
Saskatchewan	II .	II	II											
	Hyper Local	Hyper Local	Hyper Local	Hyper Local	Hyper Local	Hyper Local	Hyper Local	Hyper Local	Hyper Local	Hyper Local	Hyper Local	Hyper Local	Hyper Local	Hyper Local
Manitoba	II	II	II	II	II	II	III	III						
	Hyper Local	Hyper Local	Hyper Local	Hyper Local	Hyper Local	Hyper Local	Intra- Provincial	Intra-Provincial						
Ontario	1	II	III	IV	IV	IV	IV							
	COVID-19 Response	Hyper Local	Intra- Provincial	Inter- Provincial	Inter- Provincial	Inter- Provincial	Inter-Provincial							
Quebec	l l	II	II	II	III	IV	III							
	COVID-19 Response	Hyper Local	Hyper Local	Hyper Local	Intra- Provincial	Inter- Provincial	Intra-Provincial							
New Brunswick	II .	II	Ш	III	III	III	III	III	III	IV	IV	IV	IV	IV
	Hyper Local	Hyper Local	Intra- Provincial	Inter- Provincial	Inter- Provincial	Inter- Provincial	Inter- Provincial	Inter-Provincial						
Nova Scotia	l l	II	II	II	II	II	II	III	III	III	III	III	IV	IV
	COVID-19 Response	Hyper Local	Intra- Provincial	Intra- Provincial	Intra- Provincial	Intra- Provincial	Intra- Provincial	Inter- Provincial	Inter-Provincial					
Prince Edward Island	II	II	II	II	II	II	II	II	III	III	III	III	III	III
	Hyper Local	Hyper Local	Hyper Local	Hyper Local	Hyper Local	Hyper Local	Hyper Local	Hyper Local	Intra- Provincial	Intra- Provincial	Intra- Provincial	Intra- Provincial	Intra- Provincial	Intra-Provincial
Newfoundland & Labrador	II	II	II	II	III	IV	III							
	Hyper Local	Hyper Local	Hyper Local	Hyper Local	Intra- Provincial	Inter- Provincial	Intra-Provincial							
Yukon	Ш	II	III	III	III	III	III							
	Hyper Local	Hyper Local	Hyper Local	Hyper Local	Hyper Local	Hyper Local	Hyper Local	Hyper Local	Hyper Local	Intra- Territorial	Intra- Territorial	Intra- Territorial	Intra- Territorial	Intra-Provincial
Northwest Territories	III	Ш	Ш	III	Ш	III	Ш	III	III	Ш	III	III	Ш	III
	Intra-Territorial	Intra- Territorial	Intra-Provincial											
Nunavut	I I	III	III	III	III	III	Ш	III	III	Ш	III	IV	IV	IV
	COVID-19 Response	Intra- Territorial	Inter- Provincial	Inter- Provincial	Inter-Provincial									



International Recovery Progress

No country's consumer behavior (based on bookings) has shown to be travelling internationally Some countries have backslid (US, Australia)

Country	5-May	12-May	19-May	26-May	2-Jun	9-Jun	16-Jun	23-Jun	30-Jun	7-Jul	14-Jul	21-Jul	28-Jul	4-Aug	11-Aug	18-Aug	1-Sep	22-Sep
United States	- 1	- 1	II	II	II	II	II	II	II	ı	ı	1	1	1	1	1	II	II
		COVID-19	Domestic	Domestic	Domestic	Domestic	Domestic	Domestic	Domestic					COVID-19			Domestic	Domestic
	Response	Response	Travel	Travel	Travel	Travel	Travel	Travel	Travel	Response	Response	Response	Response	Response	Response	Response	Travel	Travel
Mexico	1	I	- 1	I	l I	l I	I	I	- 1	I	I	- 1	- 1	- 1	- 1	- 1	I	I I
								COVID-19										0.0112
	Response	Response	Response	Response	Response	Response	Response	Response	Response	Response	Response	Response	Response	Response		Response	Response	Response
United Kingdom		1	1	1	I	1	1	l I	1	1	1	_ I	_ !!	_ !!	. !!		- 11	II II
								COVID-19 Response					Domestic travel	Domestic travel	Domestic travel	Domestic travel	Domestic travel	Domestic travel
Germany	Response	Response	Response	Response	Response	Response	response u	II	response	II	II	response	ıı avei II	ıı avei II	li avei	ll ll	II II	
Germany	COVID 10		COVID-19	COVID 10	Domostio	Domestic	Domestic		Domestic	Domestic	Domestic	Domestic	Domestic	Domestic	Domestic	Domestic	Domestic	"
	0.0 1.12 1.0		Response			Travel	travel	travel	travel	travel	travel	travel	travel	travel	travel	travel	travel	Domestic travel
France	I	I	I	I	I	I	II	II	II	II	II	II	II	II	II	II	II	11
	COVID-19	COVID-19	COVID-19	COVID-19	COVID-19	COVID-19	Domestic	Domestic	Domestic	Domestic	Domestic	Domestic	Domestic	Domestic	Domestic	Domestic	Domestic	
	Response	Response	Response	Response	Response	Response	travel	travel	travel	travel	travel	travel	travel	travel	travel	travel	travel	Domestic travel
Australia	1	- 1	1	- 1	1	II .	II	II.	II.	II.	II.	II	- 1	1	1	1	- 1	1
	COVID-19	COVID-19	COVID-19	COVID-19	COVID-19	Domestic	Domestic	Domestic	Domestic	Domestic	Domestic	Domestic	COVID-19	COVID-19	COVID-19	COVID-19	COVID-19	COVID-19
	Response	Response	Response	Response	Response	Travel	Travel	Travel	Travel	Travel	Travel	Travel	Response	Response	Response	Response	Response	Response
China	1	II	II	II	II	II	II	II	II	II	II	II	II	II	II	II	II	II
	COVID-19		Domestic	Domestic	Domestic	Domestic	Domestic	Domestic	Domestic	Domestic	Domestic	Domestic	Domestic	Domestic	Domestic	Domestic	Domestic	Domestic travel
	Resposne		travel	travel	travel	travel	travel	travel	travel	travel	travel	travel	travel	travel	travel	travel	travei	
South Korea	II	II	II	II	II	II	II	II	II	II	II	II	II	II	II	II	II	II
	Domestic	Domestic	Domestic	Domestic	Domestic	Domestic	Domestic	Domestic	Domestic	Domestic	Domestic	Domestic	Domestic	Domestic	Domestic	Domestic	Domestic	Domestic travel
	travel	travel	travel	travel	travel	travel	travel	travel	travel	travel	travel	travel	travel	travel	travel	travel	travel	Domestic travel
India	l l	- I	- 1	- I	- I	- 1	- I	I I	- 1	- I	- I	- 1	- 1	- 1	- 1	- 1	- I	I
	COVID-19	COVID-19	COVID-19	COVID-19	COVID-19	COVID-19	COVID-19	COVID-19	COVID-19	COVID-19	COVID-19	COVID-19	COVID-19	COVID-19	COVID-19	COVID-19	COVID-19	COVID-19
	Response	Response	Response	Response	Response	Response	Response	Response	Response	Response	Response	Response	Response	Response	Response	Response	Response	Response
Japan	I	- I	1	- 1	1	1	- 1	I	- 1	- 1	- 1	1	1	1	1	1	- 1	I .
	COVID-19	COVID-19	COVID-19	COVID-19	COVID-19	COVID-19	COVID-19	COVID-19	COVID-19	COVID-19	COVID-19	COVID-19	COVID-19	COVID-19	COVID-19	COVID-19	COVID-19	
	Response	Response	Response	Response	Response	Response	Response	Response	Response	Response	Response	Response	Response	Response	Response	Response	Response	Response



However, we are stalled at the domestic / interprovincial stage

Unforeseen barriers:

- 1. Borders within countries (in particular restrictions between Canadian provinces)
- 2. Borders between countries
- 3. Highly asymmetrical responses to COVID-19
- 4. Resident responses towards welcoming visitors and support for promoting their destination
- 5. Traveler uncertainty on restrictions and on booking
- 6. Business uncertainty on how and when to open



Acute needs that must be addressed

Any air travel: More people travelling accomplishes two objectives – 1) Revenue for airlines; 2) Word of mouth on the actual experience of air travel

Hotel Stays: Travel that includes at least one nights stay in paid accommodation. This will lead to higher overall revenues, and non-daytripper travel

Volume into cities: Cities are in critical need of visitation

Higher revenue per trip: We need to create awareness and demand for domestic travellers' potential experiences that drive revenue

Mid-week stays: Resorts currently have high occupancy for Friday and Saturdays, but required mid-week stays

Supporting icons: Our icons and anchors require support in order to stay open

Fall & Winter travel: We need to help provide a light at the end of the tunnel - the November to March months are some of the lowest in terms of overall visitation. Many businesses are facing decisions on whether to stay open over the next months

Stimulate spring and summer demand: Demand stimulation for 2021 travel season should start as early as consumers are willing to consider travel in order to provide signals to industry for planning

Tourism has wide-ranging benefits within Canada...

The sector is critically important because tourism...



...is a significant part of the economy, and has the potential to be one of the largest in the country



...can be an economic stabilizer driven by other economies, not our own



...impacts communities across Canada



...supports culture preservation, e.g., heritage, indigenous communities



...is a significant export and #1 service export



...is a diversified and inclusive sector¹

¹ Diversified geographically (urban and rural, across provinces and territories) and impacts a large number of sectors such as accommodation, travel, food and beverage, etc. It can have an impact on creating an inclusive society, through tourism product and experiences in areas such as indigenous, LGBTQ, culture heritage, etc.



Canadians feel safe to travel in their own province or region

I feel safe to travel / Je me sens à l'aise de voyager

% Somewhat / Strongly Agree % Tout à fait d'accord / Plutôt d'accord	BC/CB. (n=200)	AB/Alb. (n=201)	SK/MB Sask./Man. (n=201)	ON/Ont. (n=611)	QC/Qc (n=402)	ATL (n=200)
Communities near me / dans des collectivités voisines à la mienne	78%	86%	59%	66%	58%	85%
Communities in my province / dans des collectivités de ma province	62%	79%	59%	53%	50%	87%
Other provinces in Canada / dans d'autres provinces du Canada	37%	59%	26%	35%	37%	19%
The United States / aux États-Unis	8%	19%	6%	9%	10%	5%
Internationally / à l'étranger	6%	24%	6%	7%	13%	4%

Green text indicates significantly higher than at least one other region @ 95% confidence Red text indicates significantly lower than at least one other region @ 95% confidence To what extent do you agree or disagree with each of the following statements? "I feel safe to travel to..."

Le vert indique un résultat considérablement plus élevé qu'au moins une autre région (confiance à 95 %)
Le rouge indique un résultat considérablement moins élevé qu'au moins une autre région (confiance à 95 %)
Dans quelle mesure êtes-vous d'accord avec chacun des énoncés suivants?

« Je me sens à l'aise de voyager... »



How we have been controlling COVID-19, could become a key competitive advantage on the international stage











The top five nations where citizens would feel most comfortable visiting in the next five years are also the top five nations with the greatest "net positive" favourability for health crises management





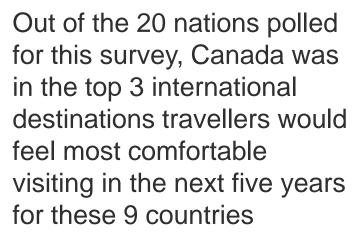












27-48% of the respondents from these countries said they would be comfortable traveling internationally in the next 5 years



Despite the devastating impacts to the visitor economy, Canadians still believe tourism is vital

In your opinion, how important is tourism to Canada's economy?

JULY 2019 AUG 2020

